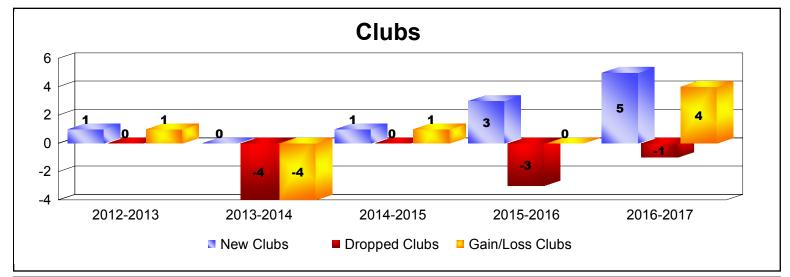
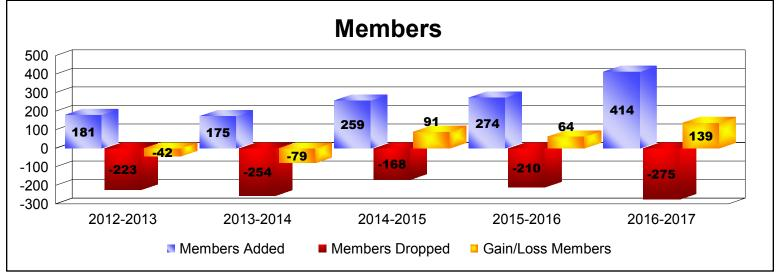
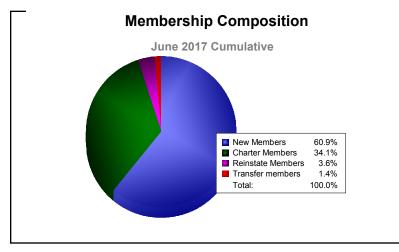
District 1 A

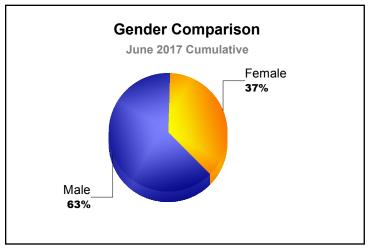
As of June 2017 Cumulative

Year	New Clubs	Dropped Clubs	Gain/ Loss Clubs	New Members	Charter Members	Reinstate Members	Transfer Members	Total Member Added	Total Members Dropped	Gain/ Loss Members
2012-2013	1	0	1	138	33	6	4	181	-223	-42
2013-2014	0	-4	-4	162	0	5	8	175	-254	-79
2014-2015	1	0	1	217	30	7	5	259	-168	91
2015-2016	3	-3	0	146	109	12	7	274	-210	64
2016-2017	5	-1	4	252	141	15	6	414	-275	139
Average	2	-2	0	183	63	9	6	261	-226	35









MBR0065 Page 1 of 1 7/21/2017 12:47:56PM